# Optima asset

Category: Balanced Fund of Funds Inception date / Changed category: April 1, 2011 / October 1, 2021

Total Assets: € 4.039.190

Net Price: € 3,4240

Supervisory Authority: Hellenic Capital Market Commission

Custodian: Piraeus Bank S.A.

ISIN: GRF000335007

Κωδικός Bloomberg: MAREGBE GA Equity

Base Currency: Euro

Minimum Investment Amount: € 1.000

Subscription Fee1: Max 1,10%

Redemption Fee: 0,00%

Management Fee2: 1,50% yearly

Performance Fee3: 20% yearly

**Benchmark<sup>4</sup>:** 50% Bloomberg Developed Markets Large & Mid Cap Price Return Index EUR & 50% Bloomberg Global Aggregate TR Index Value Hdg EUR

#### Proposed Holding Period:

Medium - Long Term (3 Years)

### Risk Profile<sup>5</sup>:

Summary Risk Indicator (SRI)

| 1                              | 2    | 3 | 4 | 5 | 6      | 7 |  |  |
|--------------------------------|------|---|---|---|--------|---|--|--|
| L                              | ower |   |   |   | Higher |   |  |  |
|                                | risk |   |   |   | risk   |   |  |  |
| Dally VAR Portfolio: 0,87%     |      |   |   |   |        |   |  |  |
| Dally VAR Benchmark: 0,80%     |      |   |   |   |        |   |  |  |
| SFDR Classification: Article 6 |      |   |   |   |        |   |  |  |
|                                |      |   |   |   |        |   |  |  |

#### Notes

 Calculated based on the net price and may differ according to the Company's prevailing pricing policy
Yearly, as a percentage of the Fund's average net asset value

**3.** Yearly, as a percentage of the positive difference between the Fund and its Benchmark. Performance fee is charged also during periods of negative performance, as long as the M/F has outperformed the Benchmark

4. From 01.10.2021 to 17.03.2022: 50% MSCI AC World Index daily PR EUR & 50% Bloomberg Global Aggregate TR Index Value Hdg EUR. From 11.11.2019 to 30.09.2021: 100% Bloomberg Global Aggregate TR Index EUR Hdg. Provided by administrator registered according to the "BMR" Directive EU 2016/1011, article 36

5. For more information regarding the risks, consult the Prospectus which is available on the company's website

6. On 01/10/2021 the Fund changed its name, investment objective and investment policy

### Fact Sheet - 31.03.2024

This is a marketing material. Please refer to the M/F prospectus and to the key information document before making any final investment decision.

### Investment Objective

The Fund aims to achieve a return based on its investment policy, in the medium-term, which derives from investments in Undertakings for Collective Investment in Transferable Securities (UCITS) or other Undertakings for Collective Investments (UCI) funds which invest in bonds or equities.

### Investment Policy

In order to achieve its investment objective, the Fund invests at least 65% of its net assets in equity, bond, and balanced UCITS/UCI, on average on a quarterly basis, which in turn invest in international financial markets. In the context of leveraging and/or hedging assets of the portfolio, the Fund may take long or short positions in derivative instruments, mainly on equities and bonds indices. The **Fund's** cash reserves are invested in fixed-term deposits and other related money market instruments. The management of the Fund is active and has the flexibility to not track the benchmark closely. Investments are conducted according to market conditions and the prevailing trends in the economy. For 2024, the Fund will be equally invested in equity and bond UCITS/UCI. The equity exposure is concentrated mainly in high dividend yield companies, in banks, technology and healthcare industry, in small caps and in the Japanese economy.

### Investor Profile

The Fund is suitable for investors willing to maintain their investment for more than three years who seek capital appreciation through an internationally diversified balanced portfolio which invests in equity and bond UCITS and are willing to take a high-level investment risk.

| Time<br>Period | Mutual<br>Fund | Benchmark | Active<br>Return |  |
|----------------|----------------|-----------|------------------|--|
| YTD            | 5,1%           | 5,3%      | -0,2%            |  |
| 1 YEAR         | 7,5%           | 12,9%     | -5,3%            |  |
| 2 YEAR         | -5,9%          | 5,8%      | -11,7%           |  |
| 3 YEAR         | -              | -         | -                |  |

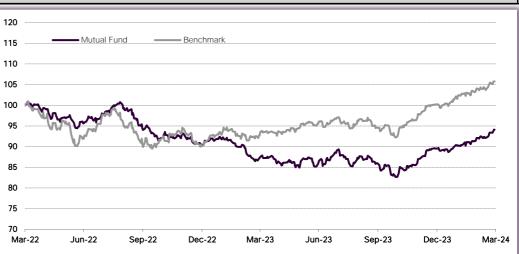
Cumulative Returns vs Benchmark<sup>4,6</sup>

# Annual Returns vs Benchmark<sup>4,6</sup>

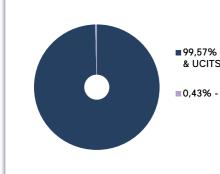
| Year | Mutual<br>Fund | Benchmark | Active<br>Return |  |  |
|------|----------------|-----------|------------------|--|--|
| 2023 | -0,9%          | 11,2%     | -12,1%           |  |  |
| 2022 | -11,5%         | -13,8%    | 2,3%             |  |  |
| 2021 | -              | -         | -                |  |  |
| 2020 | -              | -         | _                |  |  |
| 2019 | -              | -         | -                |  |  |

Past performance does not guarantee future returns

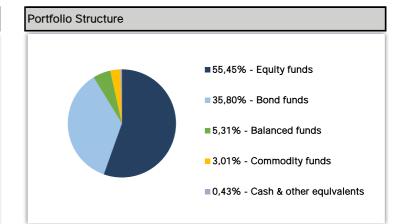
# Cumulative Returns Fund vs Benchmark<sup>4,6</sup>



Asset Allocation



- 99,57% Transferable securities & UCITS units
- 0,43% Cash & other equivalents



| Top Holdings in Equity UCITS, ETFs, Equity               |       |
|--|-------|
| SPDR S&P US Dividend Aristocrats UCITS ETF               | 7,56% |
| iShares Russell 2000 Growth ETF                          | 7,26% |
| Invesco QQQ Trust Series 1                               | 6,10% |
| Ishares III PLC - Ishares Msci World Small Cap UCITS ETF | 5,55% |
| iShares STOXX Global Select Dividend 100 UCITS ETF DE    | 4,63% |
| Amundi MSCI Japan UCITS ETF                              | 4,63% |
| Amundi Stoxx Europe 600 Banks UCITS ETF                  | 4,35% |
| JPMorgan Investment Funds - Global Select Equity Fund    | 4,18% |
| Xtrackers MSCI World Health Care UCITS ETF               | 3,92% |
| Optima Hellenic Equity Fund                              | 3,81% |

| Optima asset management | <b>M</b> | .F | .M | .С. | S./ | Α. |
|-------------------------|----------|----|----|-----|-----|----|
|-------------------------|----------|----|----|-----|-----|----|

330 Olympionikon & Venizelou str. 154 51 N. Psychiko **T: +30 213 010 1200** F: +30 210 6898390 E: info@optimaaedak.gr Website: www.optimaaedak.gr License: H.C.M.C. No 7/175/9.11.1999 Hellenic Business Registry: 003581901000 Tax Reg.: 099553209 Athens Tax Office for S.A.

| 8,13% |
|-------|
| 7,90% |
| 7,72% |
| 7,27% |
| 4,77% |
|       |
| 5,31% |
|       |

| Holdings in Commodity UCITS           |       |
|---------------------------------------|-------|
| Invesco Bloomberg Commodity UCITS ETF | 3,01% |

#### Investment Manager

Aristotelis Panagiotakis Andreas Levantis Sideri Filippidou

#### Client Services Department

Marianna Pavlidou : +30 213 0101222 Eleni Kavouropoulou : +30 213 0101200

#### Disclaimer

This document is for informational purposes only and in no case should be taken as a guarantee, offer, advice or encouragement for the purchase, holding or sale of securities. The Company shall not be liable for any loss or other transactions conducted by the holder of this information. Any decision to invest in M/F is based solely on your judgement, your research, the weighing of risk, the study of relevant information documents and the assistance of tax, legal and other advisors. The Key Information Document, the Regulation and the latest reports of the M/F of Optima asset management MFMC, are available in Greek language and the Prospectus is available in Greek and English language, free of charge, at the registered office of our Company or the **Company's** website www.optimaaedak.gr. You can print this document only for your own use. It may not be reproduced, retransmitted, forwarded or distributed to third parties and the trade name and distinctive features of our Company may not be used without the **Company's** explicit and written consent. If you have a complaint about the Mutual Fund or about Optima asset management M.F.M.C or the person advising on, or selling the product, you can submit your complaint via mail or e-mail. Complaints can be submitted in writting: 330 Olympionikon & Venizelou, 15451, N.Psychiko, Athens, Greece, E-mail address: info@optimaaedak.gr.